LOCOMOTIVE, DIESEL-ELECTRIC, 56-1/2-INCH GAGE, 80-TON, 670 HP, 0-4-4-0 WHEEL, MODEL B-B- 160/160-4GE747-A NSN 2210-01-158-2980

References: TM 55-2210-224-12, FSC C9 100 1L

Intervals (on-condition or hard time) and the related man-hour times are based on normal operation. The man-hour time specified is the time you need to do all the service prescribed for a particular interval. Oncondition (OC) oil sample intervals shall be applied unless changed by Joint Oil Analysis Program (JOAP) laboratory. Change the hard time interval if your lubricants are contaminated or if you are operating the equipment under adverse operating conditions including longer-than-usual operating hours.

The hard time interval may be extended during periods of low activity. If extended, adequate preservation precautions must be taken. Hard time intervals will be applied in the event JOAP laboratory support is not available.

WARNING

Dry-Cleaning fluid is flammable. Do not use near a flame or excessive heat. Use only with adequate ventilation. Avoid prolonged breathing of vapors and minimize skin contact. Clean fittings before lubricating. Clean parts and around filler holes with dry-cleaning SOLVENT (SD), type II or equivalent. Dry before lubricating.

Lubricate points indicated by dotted arrow shaft on both sides of equipment.

Lubricate after washing.

Normally drain crankcase when hot. Fill and check level.

The lowest level of maintenance authorized to lubricate a point is indicated by one of the following: (C) Operator/Crew, (0) Unit Maintenance, or (F) Intermediate Direct Support Maintenance.

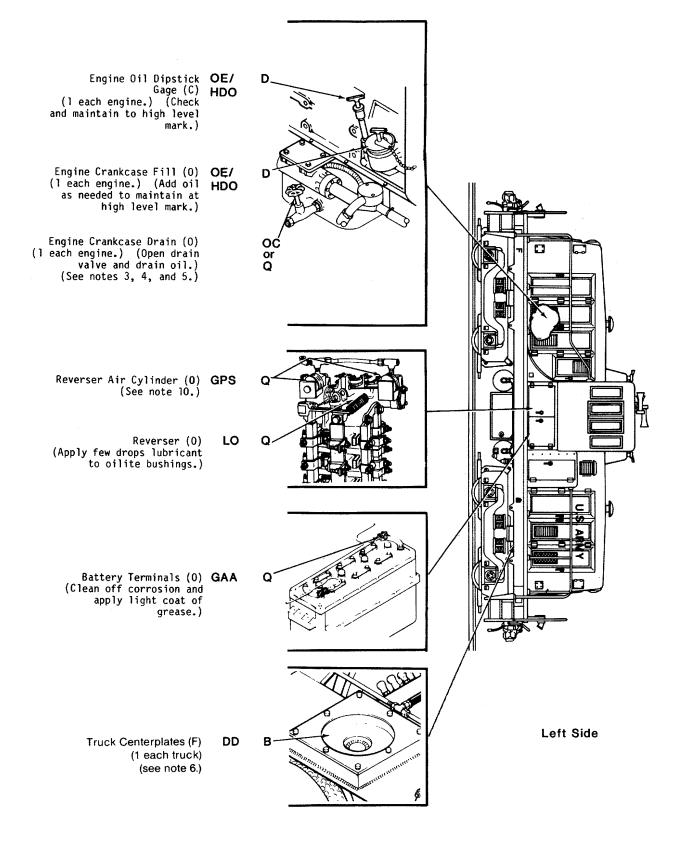
You can help improve this publication. If you find any mistakes or if you know of a way to improve the procedures, please let us know.

Your letter or DA Form 2028 (Recommended Changes to Publications and Blank Forms) should be mailed directly to: Commander, US Army Troop Support Command, ATTN: AMSTR-MCTS, 4300 Goodfellow Blvd, St. Louis, MO 63120-1798. A reply will be furnished to you.

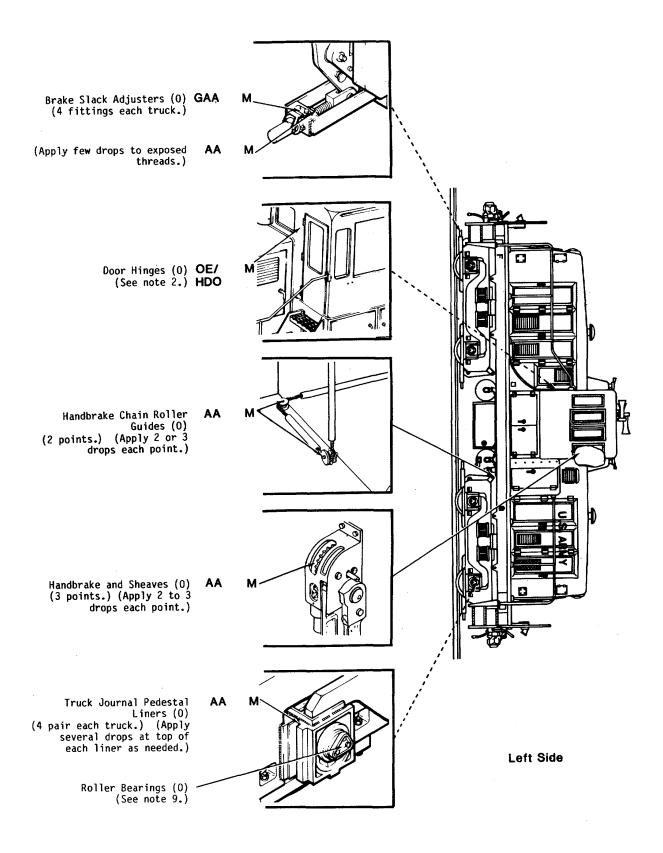
TOTAL M	AN-HR	TOTAL MAN-HR		
INTERVAL	MAN-HR	INTERVAL	MAN-HR	
D M	1.0 2.0	S B	0.2 10.0	
Q	1.5		10.0	

Card 1 of 7

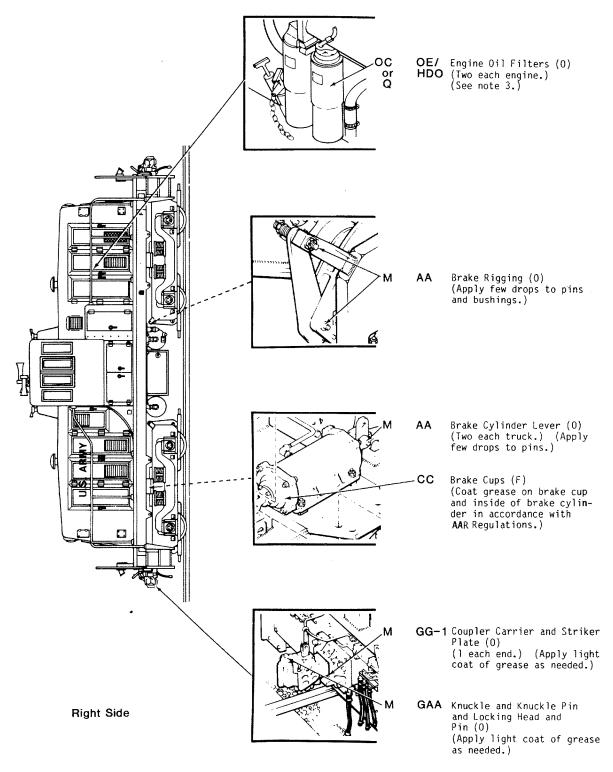
LUBRICANT · INTERVAL



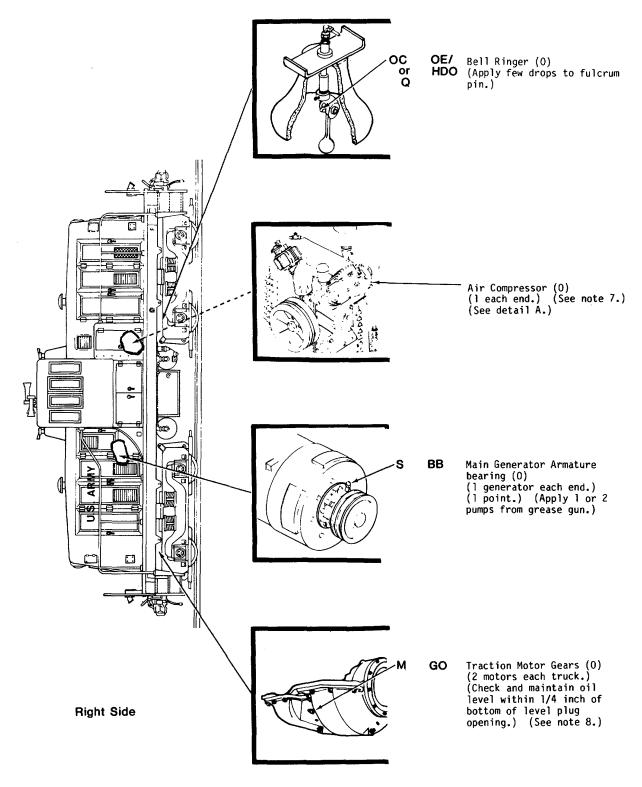
LUBRICANT · INTERVAL



INTERVAL · LUBRICANT



INTERVAL · LUBRICANT



LUBRICANT · INTERVAL

M-

S

INTERVAL · LUBRICANT

Crankcase Breather (0) (Remove, clean, and replace.)

O

-D

D

(Nor

යේය

DETAIL A AIR COMPRESSOR OE/ HDO (Add oil as needed to maintain oil level.)

OE/ Oil Level Dipstick Gauge HDO (C) (Check daily, maintain level to FULL mark.)

Air Intake Filter (0) (Remove, clean, and immerse in oil and drain off excess and install.)

Crankcase Cover Plate (O) (At oil change, remove and clean pump screen and sludge from bottom.) (Replace plate.)

> Crankcase Drain (0) **OE/** (Drain and refill to **HDO** correct level.)

		- KEY	-			
			EXPECTED TEMPERATURES			
LUBRICANTS		CAPACITY	ABOVE +32°F	+40°F TO 10°F	0°F TO -65°F	
			(ABOVE 0°C)	(+4°C TO -12°C)	(-18°C TO -54°C)	
OE/HDO	LUBRICATING OIL,					
(MIL-L-2104D)	Engine		_			
	Engine Crankcase	10.5 gal	OE/HDO	OE/HDO	OEA	
		(39.7 L)	15W-40W	15W-40W	054	
	Air Compressor	7.5 qt	OE/HDO 30	OE/HDO 10	OEA	
(MIL-L-2104D) OEA	Crankcase LUBRICATING OIL,	(7.1 L)			OEA	
(MIL-H-46167)	Engine (Arctic)				UEA	
GO						
(MIL-L-2105)	Gear, Multipurpose					
(1112 2 2 100)	Traction Motor	22 qt (20.8 L)	140	140	90	
	Gearcase	,				
GAA	GREASE, Automotive					
(MIL-G-10924)	and Artillery					
CC	GREASE, Brake					
(AAR-M-914-70)	Cylinder					
GG-1	GREASE, Graphite		ALL TEMPERATURES		ES	
(VV-G-671)			_			
GPS	GREASE, Pneumatic					
(MIL-G-4343)	System		4			
BB (Shell-RA 71005)	GREASE, Roller and Ball Bearing					
DD	LUBRICANT, Graphite		-			
(Shell 72777)	LUBRICAINT, Graphile					
LO	LUBRICATING OIL,		1			
(VV-L-820)	General-Purpose					
ÂA	LUBRICATING OIL,		1			
(TEXHO 57-40W)	Railway Car	1				

For arctic operation, refer to FM 9-207

INTERVALS					
	Intervals given are for normal operation				
D-Daily (10 hr)	M-Monthly (100 hr)	Q-Quarterly (3 months) (250 hr)	S-Semiannually (6 months) (500 hr)	A-Annually (12 months) (1000 hr)	B-Biennially (24 months) (2000 hr)

NOTES:

1. FOR OPERATION OF EQUIPMENT IN PROTRACTED COLD TEMPERATURES BELOW -40F (-200C). Remove lubricants prescribed in the key for temperatures above -4°F (-20°C). Clean parts with drycleaning SOLVENT. Lubricate with lubricants specified in the key for temperatures 0 to -65°F (-18 to -540C).

2. OIL CAN POINTS. Monthly lubricate all exterior hinges, latches, pins, clevises, springs, and exposed threaded surfaces with OE/HDO oil, excepting similar parts requiring other lubrication as shown on charts.

3. ENGINE OIL FILTERS, ORAINS, AND STRAINERS. Oil filter replacement interval shall aline with on-condition JOAP or hard time oil change requirements. See notes 4 and 5. At oil change, drain and clean engine lube oil filters, strainers, housings, sump pans, and interior of crankcase. Drain and dry parts. Replace filter elements and replenish oil supply with approximately 10.5 gallons of engine oil OE/HDO. Fill to high level mark on dipstick. Check engine oil drains, filters, valve covers, and filter strainer housing seals for tightness. Start and run engine. Replenish oil supply to high level mark.

4. ENGINE OIL. A sample of the oil shall be sent to a JOAP laboratory for analysis at an interval of 25 hours or 30 days. Refer to AR 700-132 for sampling requirements.

5. JOAP LABORATORY SUPPORT. When JOAP laboratory support is not available, drain and refill crankcase oil at 500 hours.

6. TRUCK CENTERPLATE. When condition of graphite lubricant indicates, replace lubricator.

7. AIR COMPRESSOR. Semi-annually drain and refill. Bring to FULL mark on compressor oil level dipstick gage. Operate compressor for 5 minutes, check for leaks, recheck oil level, and bring to proper level. Clean strainer.

8. TRACTION MOTOR GEARS. Annually drain oil from gear unit, remove oil pan, and clean out old oil and sludge. Fill with GO oil to within 1/4 inch of oil level plug.

9. ROLLER BEARINGS. No field lubrication. If end cap is equipped with a lubricant fitting, remove and replace with a nonremovable plug.

10. REVERSER AIR CYLINDERS (2 Cylinders). Remove pistons annually, clean, apply a light coat of grease GPS to cylinder walls and piston packing cup.

Copy of this Lubrication Order will remain with the equipment at all times; instructions contained herein are mandatory.

By Order of the Secretary of the Army:

CARL E. VUONO General, United States Army Chief of Staff

OFFICIAL:

R. L. DILWORTH Brigadier General, United States Army The Adjutant General

DISTRIBUTION:

To be distributed in accordance with DA Form 12-25A, Operator and Unit Maintenance Requirements for Locomotive, 80-Ton, Mode1 112-5708

Card 7 of 7

/	RECOMMENDED CHANGES TO EQUIPMENT TECHNICAL PUBLICATIONS				
$\overline{7}$	C*1	\mathbf{N}		SOMETHING WRONG WITH PUBLICATIO	N
	₽. (=) 		ENJOT I	DOWN THE	
2		DC DC	PPE ABOU	T IT ON THIS FORM. TEAR IT OUT, FOLD IT	
				IT IN THE MAIL.	
PUBLICAT	PUBLICATION NUMBER PUBLICATION DATE PUBLICATION TITLE				
BE EXAC		DINT WHE	re it is	IN THIS SPACE, TELL WHAT IS WRONG	
PAGE NO.	PARA- GRAPH	FIGURE NO.	TABLE NO.	AND WHAT SHOULD BE DONE ABOUT IT.	
PRINTED	NAME, GRA	DE OR TITL	E AND TELE	EPHONE NUMBER SIGN HERE	
	DRM 20	28-2		EVIOUS EDITIONS P.SIF YOUR OUTFIT WANTS TO KNOW ABOUT YOU E OBSOLETE. RECOMMENDATION MAKE A CARBON COPY OF THIS AND GIVE IT TO YOUR HEADQUARTERS.	R

LO 55-2210-224-12

PIN: 062284-000